

3.24 Model M-3551

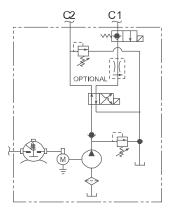
Description

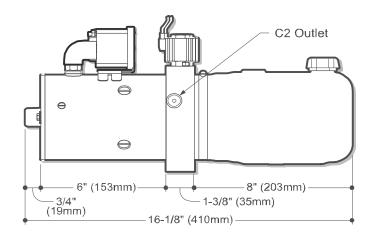
- Pump / Motor / Reservoir / Valve
- · Check Valve
- Externally Adjustable Relief Valve
- 1 x 4-Way/2-Position and 1 x 2-Way/2-Position Normally Closed Solenoid Cartridge Valve Located in the Base
- Externally Adjustable Relief Valve in C2 Port
- #6 SAE Outlet
- · Horizontal Mounting Standard

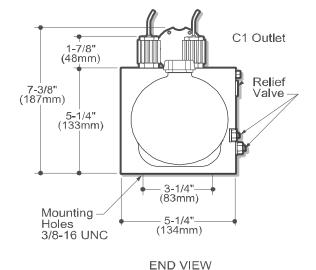
Popular Options

- Pressure Compensated (Cartridge Style) Flow Control Orifice In C1 Port
- · Control Box and Cord
- Vertical Mounting / Motor Up

Schematic







SIDE VIEW

How to Order Your M-3551

Comprehensive information may be found on the page referenced below each selection category.

Shown as standard with:

Pump	Motor	Voltage	Reservoir (Length)	Motor Start Switch	Mounting Po- sition	Accessories	Control Bo- xes
	08111	12	06102	17757	Horizontal		07995
Ref. Page	Ref. Page 52		Ref. Page 76-86	Ref. Page 89		Ref. Page 92	Ref. Page 90

32/96 500-P-000001-EN-02/09.2015