

## 3.21 Model M-3542

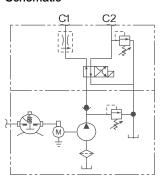
## Description

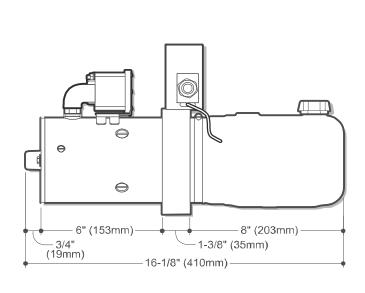
- Pump / Motor / Reservoir / Valve
- · Check Valve
- · Externally Adjustable Relief Valve
- 1 x 4-Way/2-Position Solenoid Cartridge Valve Located Externally. Manifolded Directly To Unit
- · C1 Port Positively Checked
- Externally Adjustable Relief Valve in C2 Port
- #6 SAE Outlet
- · Horizontal Mounting Standard

## **Popular Options**

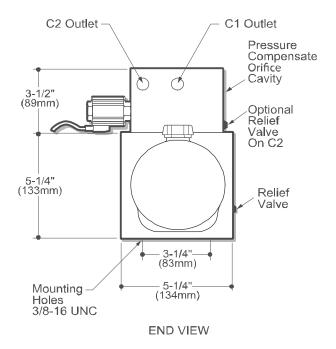
- Pressure Compensated (Cartridge Style) Flow Control In C1 Port
- · Control Box and Cord
- · Vertical Mounting / Motor Up

#### Schematic





SIDE VIEW



## How to Order Your M-3542

Comprehensive information may be found on the page referenced below each selection category.

# Shown as standard with:

Pump	Motor	Voltage	Reservoir (Length)	Motor Start Switch	Mounting Po- sition	Accessories	Control Bo- xes
	08111	12	06102	17757	Horizontal		
Ref. Page	Ref. Page 52		Ref. Page 76-86	Ref. Page 89		Ref. Page 92	Ref. Page 90

500-P-000001-EN-02/09.2015 **29/96**