

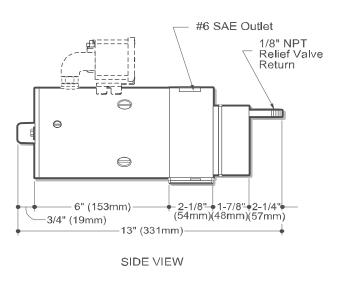
3.2 Model M-3326 (Formerly M-326)

Description

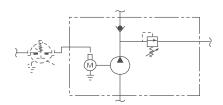
- Pump Motor Unit
- Check Valve
- Externally Adjustable Relief Valve
- .375 Inch NPT Suction
- #6 SAE Outlet
- .125 Inch NPT Relief Valve Return Port

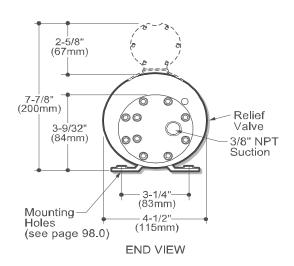
Popular Options

- Suction and Outlet on Pump End Plate
- · Motor Start Solenoid and Bus Bar



Schematic





How to Order Your M-3326

Comprehensive information may be found on the page referenced below each selection category.

Shown as standard with:

Pump	Motor	Voltage	Motor Start Switch	Mounting Bracket	Accessories
	08111	12		04560	
Ref. Page	Ref. Page 52		Ref. Page 89	Ref. Page 91	Ref. Page 92

10/96 500-P-000001-EN-02/09.2015