

3.6 Model M-3311 (Formerly M-311)

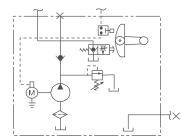
Description

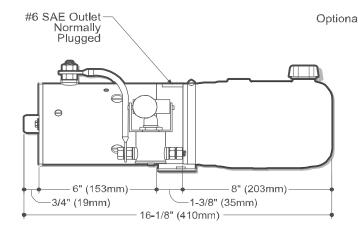
- Pump / Motor / Reservoir / Valve
- Manually Operated 2-Way/2-Position Normally Closed Valve With Motor Start Switch
- · Metered Spool for Fine Control of Lowering Speed
- · Check Valve
- Externally Adjustable Relief Valve
- #4 SAE Outlet
- · Horizontal Mounting Standard

Popular Options

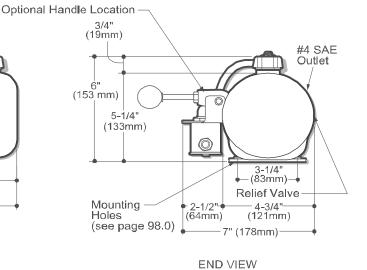
- · Non-Metered Lowering Spool
- · Vertical Mounting / Motor Up

Schematic





SIDE VIEW









How to Order Your M-3311

Comprehensive information may be found on the page referenced below each selection category.

Shown as standard with:

Pump	Motor	Voltage	Reservoir (Length)	Mounting Bracket	Accessories
	08111	12	06102	04560	
Ref. Page	Ref. Page 52		Ref. Page 76-86	Ref. Page 91	Ref. Page 92

14/96 500-P-000001-EN-02/09.2015