

3.19 Model M-3310 (Formerly M-310)

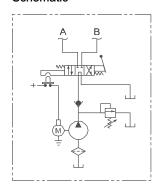
Description

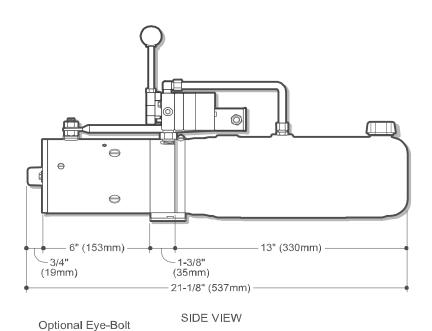
- Pump / Motor / Reservoir / Valve
- · Check Valve
- 4-Way Manually Operated Valve With Cam Actuated Motor Start Switch
- Externally Adjustable Relief Valve
- .250 Inch NPT Outlets
- · Horizontal Mounting Standard

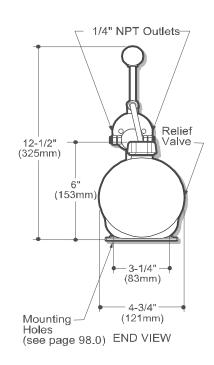
Popular Options

- Orifice For Controlling Pressure on A and/or B Ports Available
- Vertical Mounting / Motor Up
- #4 SAE Outlet

Schematic







How to Order Your M-3310

Comprehensive information may be found on the page referenced below each selection category.

Shown as standard with:

Pump	Motor	Voltage	Reservoir (Length)	Mounting Bracket	Mounting Position	Accessories
	08111	12	06105	04560	Horizontal	
Ref. Page	Ref. Page 52		Ref. Page 76-86	Ref. Page 91		Ref. Page 92

500-P-000001-EN-02/09.2015 **27/96**